# **SWING**

Design by Lievore Altherr Molina.



### Reference

0501.


Application Floor Lamps

#### Description

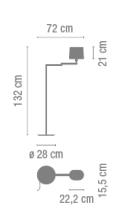
Floor light for general lighting which distributes light equally in all directions. It is distinguished by a double-jointed arm which houses the whole mechanism so that neither the system nor the joint components can be seen when it is turned round. Designed by Lievore, Altherr, Molina. Available in two finishes: chrome and matt nickel. It has a switch on the lamp holder for convenience.

### Diffuser

Cotton-finish diffuser



Sketch



### Electrical characteristics

1 x E27 230V 70W Eco

### Or

1 x COMPACT FLUORESCENT E27 230V 15W

Total 70 W

Total 15 W





**Physical characteristics** 

2 Box / 0.38 x 0.36 x 1.71 m. / Vol. 0.2570 m<sup>3</sup> / Gross weight 10.5 kg. / Net weight 6.5 kg.

Installation and assembly

Follow instruccions of the installation guide

# Light distribution

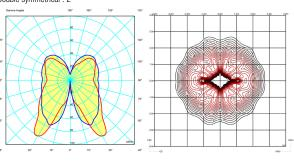
# General lighting

Lamp for general lighting that equally distributes the light in all directions.



Photometric data Efficiency : 65.67% Coordinate system : C-G Total flux : 875.00 lm Maximum value : 100.19 cd/klm Light position : C=0.00 G=30.00 Double symmetrical : 2

Isolux : Isolux (suelo) Light position : X=0.00m Y=0.00m Z=3.00m Light rotation :



Certificates

